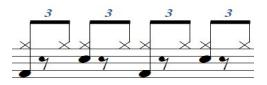
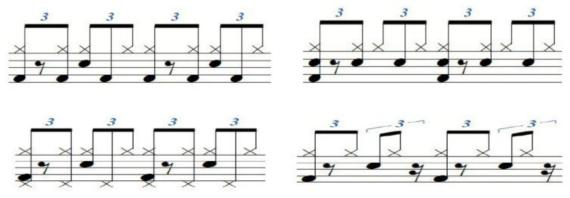
DRUM LESSONS IN LA.GOM SHUFFLES (With Quarter Note Triplets on the Side)

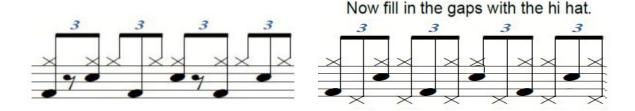
Let's take a basic shuffle beat and throw in quarter note triplets (every other note of the 8th note triplet) with the different limbs while playing the shuffle. Here's a basic shuffle pattern.



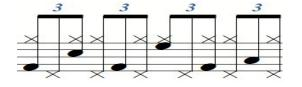
Then play quarter note triplets with the bass drum, snare drum, hi hat (with the foot), and ride cymbal individually. Obviously you have to break the shuffle pattern to play the quarter note triplets on the ride.



Now, let's apply the quarter note triplets alternating between the bass and snare drum.



And finally, move the snare hand around to the toms.



These give the beat a polyrhythmic feel and can also give you ideas for fills. Once you feel comfortable playing these examples, go back and try them with the jazz ride pattern instead of the shuffle.

For free articles and lessons, visit **DrumLessonsInLA.com**